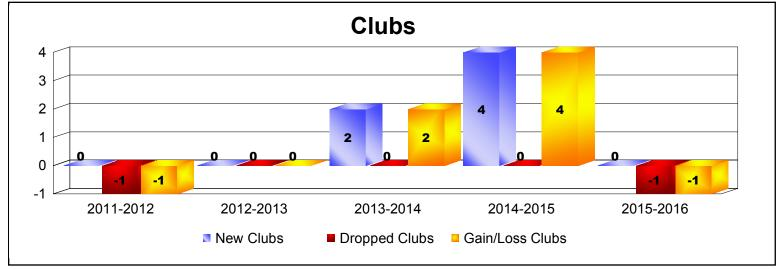
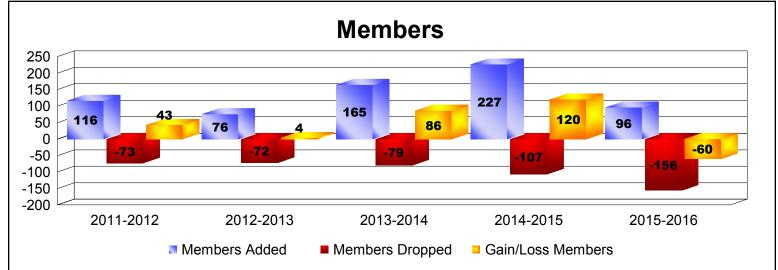
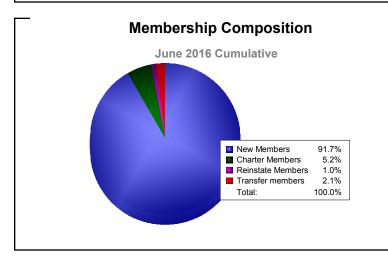
District T 4

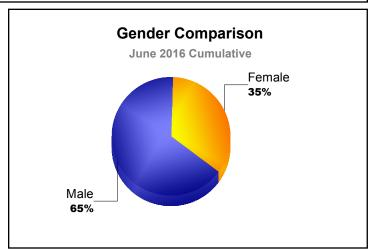
As of June 2016 Cumulative

Year	New Clubs	Dropped Clubs	Gain/ Loss Clubs	New Members	Charter Members	Reinstate Members	Transfer Members	Total Member Added	Total Members Dropped	Gain/ Loss Members
2011-2012	0	-1	-1	112	0	0	4	116	-73	43
2012-2013	0	0	0	75	0	1	0	76	-72	4
2013-2014	2	0	2	115	48	1	1	165	-79	86
2014-2015	4	0	4	108	111	6	2	227	-107	120
2015-2016	0	-1	-1	88	5	1	2	96	-156	-60
Average	1	0	1	100	33	2	2	136	-97	39









MBR0065 Page 1 of 1 9/15/2016 10:46:48AM